Canadian Pony Club

GENERAL RULES SUPPLEMENTAL



General Rules

This document outlines the general rules that are consistent across all disciplines and activities. Please see individual discipline rule books for details specific to their events.

Highlighted area are changes made to the current year's document.



GENERAL RULES SUPPLEMENTAL

2022

Loyalty	Character	Sportsmanship
Table of Contents		
CODE OF ETHICS AND CONDUCT		3
CPC GENERAL RULES		3
Organization of the Rulebook		3
Concussion Guide		3
GENERAL POLICIES		3
Competitions Accommodations Drugs Equine Medications Safety Helmets Attire Medical Armbands Spurs Body Protector/Inflatable Vest Falls and Unauthorized Dismounts		
Tack Guidelines		1
Saddle Stirrups Bits & Accessories Various Snaffle Bridle Bits:		1 1
Various Curbs:		5 5
Bridle AccessoriesReins		6 6
Nosebands Martingales Saddle Accessories		7 7
Boots / Bandaging UNAUTHORIZED ASSISTANCE HORSE WELFARE AND CARE		
Abuse or Inhumane Treatment		8



GENERAL RULES SUPPLEMENTAL

2022

Loyalty	Character	Sportsmanship
Horse Matching Guidelines.		8
_		
	TRE	
Applies to all CPC Discipline	S	10
Non-Competing Attire		12
MEDICAL ARMBAND INSERT		13
National Spirit Award		14



GENERAL RULES SUPPLEMENTAL

2022

Loyalty Character Sportsmanship

CODE OF ETHICS AND CONDUCT

The Code of Ethics consists of two parts:

- 1) Statement of Principle which is an interpretative guide
- 2) Code of Conduct which is mandatory and enforceable.

All members, parents and volunteers must abide by this policy at all times. Please refer to the CPC Code of Ethics and Conduct policy on the <u>CPC Website</u>.

CPC GENERAL RULES

Organization of the Rulebook

The CPC Sport rules are divided into multiple documents, grouped by disciplines. This document covers general regulations that apply to all CPC members, officials, owners and volunteers.

Equestrian Canada ("EC") is the governing sport body for rules around permitted attire, tack, safety and welfare within the Canadian Equestrian community. Further definition or restrictions on those items may be applied at the Canadian Pony Club level specifically but will not supersede those rules provided by EC.

Concussion Guide

CPC has a comprehensive concussion guide policy. All members, parents, examiners, coach, officials and volunteers must abide by this policy at all times. We recommend that a printed copy be available at each CPC event. Please refer to the CPC Concussion policy on the CPC Website.

GENERAL POLICIES

Competitions

No organizing official or member of the ground jury shall compete in the competition.

Accommodations

Unless prior knowledge of a required accommodation for physical or mental health concerns, the participant will not be given accommodations on the day of the event. Arrangements must be in place at minimum 7 days prior to the start of the event.

Drugs

The Canadian Pony Club is not qualified to pass judgment on the moral and health questions associated with the use of cannabis or controlled dangerous substances by its members. It does,



GENERAL RULES SUPPLEMENTAL

2022

Loyalty Character Sportsmanship

however, emphatically forbid the use or possession of cannabis or controlled dangerous substances by all participants at CPC events at any level. Use or possession of alcohol is likewise forbidden, except away from the competition grounds by persons of legal age under local law. Use of forbidden substances or misuse of alcohol is subject to disciplinary action, up to and including disqualification. It is forbidden to consume alcohol or cannabis 24 hours prior to competition.

Equine Medications

Any horse to which drugs are administered as a stimulant, depressant, tranquilizer, local anaesthetic, or any drug which might affect its performance is not a suitable mount for use by a Pony Club member and as such the horse may not be used at any CPC Competition. All such drugs are also illegal under Equestrian Canada rules.

Non-steroidal anti-inflammatory drugs such as phenylbutazone ("bute"), dexamethasone or Previcox, or any other medication that is permitted under Equestrian Canada Rules, may be administered to horses provided that the Chief Stable Management Judge and the Ground Jury are informed of the medication being used, the dosage and the purpose. This should be in the form of a letter from the horse owner's veterinarian. These drugs must be labelled and kept in a secure place approved by the Chief Stable Management Judge and the Ground Jury. In the absence of a veterinarian, the team chaperone may administer the medication.

Teams or competitors may possess only those medicines and equipment which are strictly of a first aid nature and are generally used in the stable. Teams or competitors shall not possess any drugs or syringes in the stable or any other place on the rally grounds under penalty of *automatic disqualification*. First Aid kits may contain a syringe for the purpose of irrigating a wound. The syringe should be sealed in the original wrapper, in sterile condition. Needles are absolutely forbidden.

Safety

The following should be followed when riding or working around horses.

Helmets

- Must be ASTM/SEI approved helmet manufactured date or first point of sale date (with proof) within last 5 years.
- No broken harness or any damage on the helmet.
- Securely fit where the chin strap cannot be pulled over the chin when fastened.
- Helmets must be worn despite religious practice. Event organizers will provide a private dressing area for this purpose.
- Must not be removed while mounted.
- Peacock irons must have the proper elastic attached.



GENERAL RULES SUPPLEMENTAL

2022

Loyalty Character Sportsmanship

Attire

- Big dangly earnings, necklaces or bracelets are forbidden. Excluding medical alert jewelry.
- Hoops and removable facial piercings are forbidden.
- Medical armband must be present and worn on the arm.
- Wearing spurs around the barn or grounds is prohibited.
- Long hair should be braided or secured up.
- Ear buds and ear pieces are not permitted while mounted.
- Cell phones must be on vibrate when near competition areas. Competitors are prohibited from wearing cell phones while in the competition ring.
- Two-way communication devices are prohibited in the competition ring and discouraged in the schooling areas as they interfere with devices used by show organizers.

Medical Armbands

Medical Armbands are no longer required. In lieu of medical armbands, members must provide an emergency contact including the telephone number of an accompanying person/next-of-kin to the DC or Event Organizer on the entry form.

Members with medical conditions that may be relevant in the case of a medical emergency
are encouraged, at every Pony Club activity, to wear a medical armband. Members who chose
to wear an armband should download and fill the form available for this purpose on the CPC
website.

Alternatively, the member may wear a medical data carrier* from a system provider able to communicate information.

* Medical data carrier (also called "medical identification tag" or medical alert bracelet/necklace): small emblem or tag worn on a bracelet, neck chain, or on the clothing, intended to alert paramedics/physicians/first responders that the wearer has an important medical condition. Conditions that are relevant include recent head injury, serious past injuries/surgery, chronic health problems such as diabetes, long-term medications and allergies. If in doubt, the member should discuss this with their own treating physician.

Spurs

- PPG does not permit the use of spurs.
- Dressage permits blunt spurs (although optional) at First level and below and blunt freespinning roweled (daisy) spurs for Second level and above are permitted.
- Non-roweled spurs (under 3.5cm) are allowed for all other disciplines.



GENERAL RULES SUPPLEMENTAL

2022

Loyalty Character Sportsmanship

Body Protector/Inflatable Vest

1. A body protector vest is mandatory for the warm-up and all cross-country riding whether it be training or competing. A body protector vest may also be worn during for the warm up and during other tests other disciplines. Body Protector vests must meet or exceed and be appropriately labelled ASTM approved standard F1937 or BETA Level 3 body protector standard. Beta Level 3 2009 (purple label) body protectors will only be accepted until December 31, 2024. After this date only Beta Level 3 2018 (blue and black label) will be acceptable. See below:



- 2. An inflatable vest may be worn:
 - Only when worn over an approved body protector vest during the warm-up for and for all cross-country test riding
 - As a standalone item of dress for the warm-ups for and during the dressage and jumping tests only if it has been approved for use without a body protector vest by the manufacturer. The inflatable vest must always be worn on the outside of other garments.
- 3. Violation of this rule shall be penalized at the discretion of the Ground Jury, and may result in elimination.
- 4. Competitors are strongly recommended to check their body protectors on a regular basis and to replace them if damaged. It is the manufacturers recommendation that body protectors be replaced every three to five years, after which the impact absorption properties of the materials may have started to decline.
- 5. It is strongly advised that the body protector should impede neither flexibility nor balance and not exceed more than 2% of the user's body weight.

Example Approved Body Protectors

As the products are changing, these are 2019 examples of approved body protectors. It is the rider's responsibility to ensure their protector / vest is compliant.

- Airowear AirMesh Beta level 3
- Airowear Flexion Beta level 3

- Airowear Hickstead Beta level 3
- Airowear Reiver Beta level 3
- Airowear Outlyne Beta level 3



GENERAL RULES SUPPLEMENTAL

2022

Loyalty Character Sportsmanship

- Evo-flex Body Protector BETA level 3
- FlexAir Body Protector BETA level 3
- Vanguard Body Protector—BETA level 3
- Freedom Body Protector—BETA level 3
- Zipair Adult's Body Protector BETA level 3-
- Titanium Ti22 Body Protector BETA level 3
- Gilet Balios 3 BETA level 3
- Gate House Superflex Contour Airflow BETA level 3

- Smart Rider 207 / 210 / 215 / 220 / 221
 / 310 / 315 / 320 BETA level 3
- Charles Owen JL9 Vest BETA level 3
- USG Flexi Motion Body Protector Vest-BETA level 3
- USG Eco Flexi Body Protector Vest-BETA level 3
- Point Two Equine Pro Flex BETA level 3
- <u>Tipperary Eventer Pro 3015 ASTM/SEI</u>
- Tipperary 1038 Competitor II ASTM/SEI
- Ovation Comfortflex Body Protector -ASTM/SEI

Beta standard information can be found on their web site at BETA UK Body Protectors.

The Canadian Pony Club does not make the use of body protectors compulsory, except for all Cross-Country riding whether it be training or competing. If a Body protector is worn for any Pony Club activity it must meet BETA 2009 Level 3 standard (purple label) or BETA 2018 Level 3 standard (blue and black label) – see below. For general use, the responsibility for choosing body protectors and the decision as to their use must rest with Members and their parents. It is recommended that a rider's body protector should not be more than 2% of their body weight. When worn, body protectors must fit correctly, be comfortable and must not restrict movement. BETA recommends body protectors are replaced at least every three to five years, after which the impact absorption properties of the foam may have started to decline. BETA 2009 Level 3 (purple label) body protectors will continue to be accepted at Pony Club competitions until December 31, 2024 after this date they will be phased out.



Falls and Unauthorized Dismounts

- A fall by the rider is considered to have taken place when the rider has an unplanned separation from the horse in such a manner that they must remount the horse in order to regain contact with the saddle.
- A fall by the horse is considered to have taken place if both the shoulder and quarters of the horse have touched the ground simultaneously.



GENERAL RULES SUPPLEMENTAL

2022

Loyalty Character Sportsmanship

 A fall of horse and/or rider in the competition ring will result in the immediate elimination from the class / race. All falls must be reported immediately to the Safety Officer and the required return to play paperwork must be completed before resuming competition and the final incident / witness report forms submitted within 7 days of the completion of the competition to the CPC National Office.

Tack Guidelines

EXCEPTION: A CPC member may register a documented physical disability with the CPC, which would allow the member to ride in any assorted adapted tack. The member must then ride in that adapted tack at all CPC competitions at all levels with no exceptions.

Saddle

- Girth must lay flat against the horse's body.
- Saddle pad should be in proper position and not too tight against the withers.
- All saddles must be made of leather or synthetic material and must weigh over 5 lbs. PPG does not permit the use of treeless saddles.

Stirrups

- Must have 1/2" extra room at ball of foot on width of stirrup.
- Stitching must be in good repair.

Bits & Accessories

Bits & Accessories	Dressage	PPG	Rally	Show Jumping	Tetrathlon
Snaffle	\square			\square	\square
Bridoon	\square				
Kimberwick	I (*)		☑ (*)		☑
Dr. Bristol				\square	
Pelham				\square	Ø
Curb	\square			V (**)	☑
English Hackamore (***)		\square	\square	V (**)	☑
Western Hackamore (***)					
Bitless		(****)	☑	(**)	☑
Bosals		\square		\square	
Gag				V (**)	\square
Bit Guards		\square		\square	\square
Bit Burrs / Tongue Ties					

- (*) See below.
- (**) Except in Hunter classes where these are not permitted.



GENERAL RULES SUPPLEMENTAL

2022

Loyalty Character Sportsmanship

(***) Shank length of 6" or less.

(****) Side pull bitless bridle is allowed but the cross under bridle is not allowed.

Mouthpiece:

Is to be smooth (no twist or wire); of a consistent metal, amalgam or rigid plastic or flexible rubber; may be covered by rubber or other normally accepted material; may not be wrapped; may have a single, double or no joint; may have a rotating mouthpiece; may not have outstanding edges or odd curves or unrounded joints; may not have a port; may not have a roller.

<u>SNAFFLE & BRIDOONS:</u> <u>Rings:</u> May be free (loose, German) ring, eggbutt, D ring.

<u>Cheeks:</u> May be a full cheek; a half cheek oriented up only; a hanging cheek; is not required to be part of the ring (i.e. Fulmer or loose ring with

cheeks).

Fit: comfortably

KIMBERWICK: (*) is permitted only at the Entry and Starter Levels for Dressage or Pre-

Entry / Entry for Rally Dressage. Curb chain is allowed. Reins must not be

placed in the slots of the ring, only on the ring proper.

CURB: Mouthpiece: (as it pertains to the curb) may be half-moon; may have a

port; may not be jointed; may have a sliding mouthpiece (Weymouth).

<u>Shanks:</u> may have straight shanks; may have a rotating lever arm not longer than 10 cm below the mouthpiece when at the uppermost

position; may have S-curved shanks.

Curb chain: may be leather or metal or a combination of the two.

Lip strap: is permitted and is to remain loose.

^{**} Additional bits as approved by Equestrian Canada and FEI Rules will be outlined in their rules.



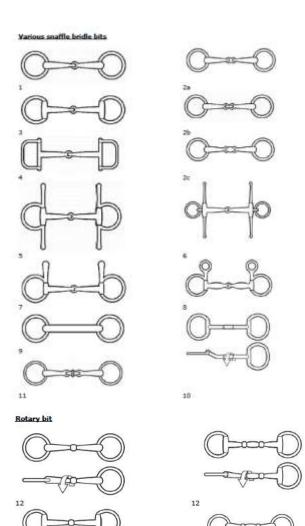
GENERAL RULES SUPPLEMENTAL

2022

Loyalty Character Sportsmanship

Various Snaffle Bridle Bits:

- 1 Loose (free, German) ring snaffle with a single joint
- 2 a,b,c,d,e Snaffle with jointed mouthpiece where middle piece should be rounded.
- 3 Eggbutt snaffle
- 4 D-ring (racing) snaffle
- 5 Full cheek eggbutt snaffle
- 6 Fulmer (loose ring with cheeks) snaffle
- 7 Snaffle with upper cheeks only
- 8 Hanging cheek (Baucher) snaffle
- 9 Straight bar snaffle, may have mullen mouth or eggbutt ring
- 10 Snaffle with rotating mouthpiece
- 11 Snaffle with rotating middle piece
- 12 Rotary bit with rotating middle piece.
- 13 Rotary bit with rotating middle piece and looped rings
 - 1 Loose ring bridoon with single joint
 - 2 a,b,c- Double jointed bridoon with rounded edges on middle pieces
 - d Bridoon with rotating middle piece
 - e Bridoon Rotary bit with rotating middle piece.
 - f Bridoon Rotary bit with rotating middle piece and looped rings
 - 3 Eggbutt bridoon
 - 4 Hanging cheek bridoon





GENERAL RULES SUPPLEMENTAL

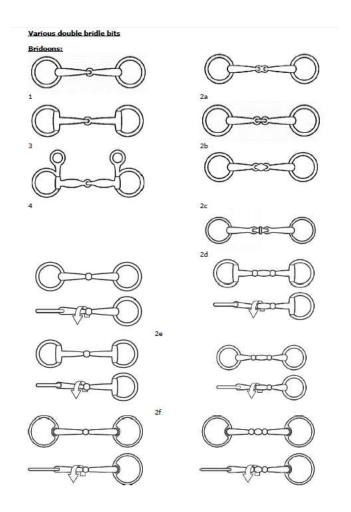
2022

Loyalty Character Sportsmanship

Various Parts of Double Bridle:

Various Bridoon Bits

- 1 Loose ring bridoon with single joint
- 2 a,b,c- Double jointed bridoon with rounded edges on middle pieces
 - d Bridoon with rotating middle piece
 - e Bridoon Rotary bit with rotating middle piece.
 - f Bridoon Rotary bit with rotating middle piece and looped rings
- 3 Eggbutt bridoon
- 4 Hanging cheek bridoon





GENERAL RULES SUPPLEMENTAL

2022

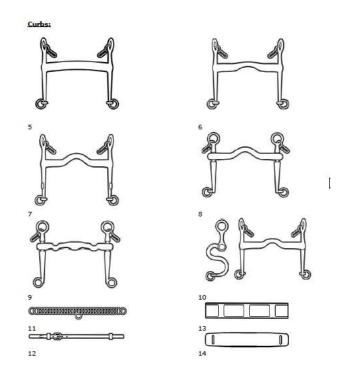
Loyalty Character Sportsmanship

Various Curbs:

- 5 Half-moon curb
- 6,7 Curb bits with straight cheeks and various ports
- 8 Curb bit with port and sliding mouthpiece (Weymouth)

N.B. rotating lever arm is also permitted

- 9 Variation of bits 6, 7 and 8 above
- 10 Curb bit with S-curved cheeks
- 11 Curb chain (metal or leather or a combination)
- 12 Lip strap
- 13 Leather cover for curb chain
- 14 Rubber cover for curb chain



Miscellaneous Tack and Accessories

Dressage requires conservative brown or black tack and accessories.

Crops / Whips

- Telescoping whips are not permitted.
- Whips for cross-country or show jumping may not be weighted at the end.

Usage	Dressage	PPG	Rally	Show Jumping	Tetrathlon
Crops / Bats	☑ (**)		\square		$\overline{\mathbf{V}}$
under 75cm (30")					
Dressage Whips	☑ (**)		☑ (*)	☑ (*)	
under 120 cm (Horse)					
under 100 cm (Pony)					

(*) As it pertains to Dressage in Rally only or warming up only on the flat for Show Jumping.

(**) Dressage Divisions run as Championship classes do not permit use of whips in the class. Warmup only.



GENERAL RULES SUPPLEMENTAL

2022

Loyalty Character Sportsmanship

Bridles

- ☑ Required for all mounted activities.
- ☑ Synthetic bridles are allowed from Entry to Pre-training levels in Dressage only.

Bridle Accessories

All bridle accessories must be non-restrictive.

Usage	Dressage	PPG	Rally	Show Jumping	Tetrathlon
Fly Bonnet, Veils	\square	$\overline{\square}$	$\overline{\mathbf{A}}$		\square
Ear Plugs		\square	☑ (*)		\square
Nose Nets	\square		$\overline{\mathbf{Z}}$		\square
Poll Warmers					
Shadow Rolls /		\square	$\overline{\square}$		\square
Sheepskins (Under 3 cm					
width)					
Blinkers					

(*) Not to be allowed in flat phase.

Reins

Usage	Dressage	PPG	Rally	Show Jumping	Tetrathlon
Leather, webbed, cotton, rubber	Ø	\square	Ø	\square	Ø
Gaming Reins (with clips)		\square			
Multi-coloured reins	☑ (*)			\square	\square
Bearing, running, side, draw or balancing reins					

(*) Entry level only

Nosebands

NOSCOUTIUS					
Usage	Dressage	PPG	Rally	Show Jumping	Tetrathlon
Cavesson	$\overline{\mathbf{A}}$		$\overline{\square}$		\square
Dropped	$\overline{\checkmark}$	\square	$\overline{\mathbf{Z}}$		Ø
Flash	$\overline{\mathbf{V}}$	\square	$\overline{\mathbf{V}}$		Ø
Figure 8	$\overline{\mathbf{V}}$		$\overline{\square}$		\square
Crescent Noseband	☑ (*)		$\overline{\square}$		Ø
Kineton					

(*) Not allowed on double bridles.



GENERAL RULES SUPPLEMENTAL

2022

Loyalty Character Sportsmanship

Rally requires a noseband on the bridle. Please refer to EC Noseband rules and noseband tightness rules.

Martingales

Usage	Dressage	PPG	Rally	Show Jumping	Tetrathlon
Standing		☑ (*)	☑ (*)		
Running (Needs rein stoppers)	(**)	\square	☑ (*)	☑ (*)	Ø
Irish		$\overline{\square}$	(*)		$\overline{\square}$
German					
Chambon / De Gouge					

- (*) For the flat phase, martingales must be removed.
- (**) Permitted in designated warm-up and/or schooling areas if attached to the snaffle ring only.

Saddle Accessories

- Breastplates are allowed for all disciplines.
- Cruppers are allowed for all disciplines.
- Girth covers are allowed for all disciplines.

Boots / Bandaging

- Boots and bandages must be properly applied and fitted. i.e. Polos must not be worn during the cross-country phase.
- For Dressage, protective boots and/or bandages may be used anywhere on the competition grounds with the exception of the competition ring during active competition (as opposed to award ceremonies).

<u>EXCEPTION</u>: under certain conditions the Ground Jury may choose to allow protective gear to be worn. In such circumstances the decision must be posted, announced clearly and early enough and not affect a class already under way.

UNAUTHORIZED ASSISTANCE

Access to the stables is limited to the riders, grooms and officials. No parents, coaches or chaperones are to be present. Specific official(s) designated to the Stables will be assigned.

Non-Pony Club Member Coaching is only permitted where the individual rule books allow for it.



GENERAL RULES SUPPLEMENTAL

2022

Loyalty Character Sportsmanship

HORSE WELFARE AND CARE

Abuse or Inhumane Treatment

Competitors eliminated due to Abuse of Horse and Dangerous Riding will not be permitted to continue in any CPC competition.

Abuse or inhumane treatment of a horse will not be tolerated under any circumstances. See full EC rules around Cruelty, Abuse or Inhumane treatment.

Horse Matching Guidelines

The following considerations should be applied when making horse and rider matches.

- Experience of rider to experience of horse / pony.
- Weight of rider to size and capacity of horse / pony.
- Competition experience of horse and rider.

Horse / Pony Classification	Rider Weight Consideration	Rider Inseam Consideration
Small Pony (12.2hh and under)	125lbs and under (56kg)	30" (76cm) and under
Medium Pony (13.2hh and under)	150lbs and under (68kg)	32" (81.2cm) and under
Large Pony (14.2hh and under)	180lbs and under (81kg)	34" (86.3cm) and under
Horse	10% of Horse's body weight should be considered.	Any

Horse owner's discretion should be considered and the Ground Jury has the final determination in all horse / rider matching.



GENERAL RULES SUPPLEMENTAL

2022

Loyalty Character Sportsmanship

Horse Lending Guidelines

The following is a sample of the information requested from a horse lender to ensure proper care of their horse when in the care of CPC during a National or International competition.

Horse's Details			
Horses Name:		Gender:	
Horse's Breed:		Age:	
Owner PTSO #:		Size:	
Owner's Details			
Owner's Name:		Mobile Phone #:	
Veterinarian Details (On Call	or your Veterinarian details)		
Who to contact in case of Emergency?		Phone #:	
Farrier Details (On Call or you	r Farrier details)		
Who to contact in case of Emergency?		Phone #:	
Feed (List Amounts for each a	and please provide all grain lab	pelled in individual feed	ding bags)
Grain:		Нау:	
Succulents:		Supplements:	
Other Details:		Feed Times (AM):	
		Feed Times (PM):	
Tack Provided (Please check tare most comfortable wearing	hose provided. It is best if yog fitted tack):	u can supply the tack fo	or your horse so that they
Bridle:		Saddle:	
Girth:		Saddle Pad:	
Halter:		Lead:	
Boots / Polos:		Cooler:	
Others provided:		Fly Sheet:	
		Brushes / Grooming:	



GENERAL RULES SUPPLEMENTAL

2022

Loyalty Character Sportsmanship

APPROPRIATE DRESS AND ATTIRE

Equestrian Canada is the governing sport body for rules around permitted attire within the Canadian Equestrian community. Further definition or restrictions on that attire may be applied at the Canadian Pony Club level specifically around grooms or riders while not in competition.

Applies to all CPC Disciplines

Armband

- Medical armband is mandatory for all mounted CPC activities.
- Must be on the arm (not the leg or other body parts).
- Lack of a medical armband while mounted will disqualify a rider from competition.

Identification

- To facilitate judging, competitors must wear numbers at all times.
- Pony Club pins and coloured disc, which indicates their Pony Club standing should be worn during competition phase including turnout, warmup and competing.
 Pony Club pins are not to be worn during the cross-country phase, for safety reasons. Failure to wear will result in turnout penalties but not elimination.
- In the case of the number to be affixed to the saddle pad or bridle, this number should be affixed to the horse at all times when outside of their stall.

Rider Dress / Attire

Below, the chart outlines the dress that is mandatory (*) or allowed (check mark) for the riding portion of the disciplines. See exceptions and clarifications below chart.

Dress	Dressage	PPG	Rally	Show Jumping	Tetrathlon
Helmet	*	*	*	*	*
Jacket	*		*	*	
Safety Vest	\square	\square	▼ *	\square	*
Shirts	*	*	*	*	*
Short Sleeve Shirt	\square		$\overline{\square}$	\square	
Long Sleeve Shirt	\square		$\overline{\square}$	\square	*
Ties	*		*	*	
Stock Tie	\square		$\overline{\mathbf{Z}}$	\square	
Ratcatcher	\square		$\overline{\mathbf{V}}$		
Choker Pin	\square		$\overline{\mathbf{Z}}$		
Tie	\square	\square	$\overline{\mathbf{V}}$	\square	
Gloves	*	\square	*	*	*
Pants	*	*	*	*	*
Breeches	\square		$\overline{\mathbf{V}}$	$\overline{\square}$	\square
Jodhpurs	\square	\square	$\overline{\checkmark}$	\square	\square



Lovalty

CANADIAN PONY CLUB

GENERAL RULES SUPPLEMENTAL

Character

2022

Sportsmanship

Loyalty		Character				
Dress	Dressage	PPG	Rally	Show Jumping	Tetrathlon	
Chaps						
Half Chaps	\square		\square	$\overline{\mathbf{V}}$	\square	
Full Chaps						
Boots	*	*	*	*	*	
Paddock Boots	\square		\square	$\overline{\mathbf{V}}$	☑	
Tall Boots	\square		\square	$\overline{\mathbf{V}}$	\square	
Riding sneakers		$\overline{\checkmark}$				

(*) Mandatory Items

The information points below outline exceptions or clarifications to that dress attire chart above.

- Helmets always required for all mounted activities. See Safety area for details. Hat covers may be worn in wet or cold weather.
- Jackets must be short jackets (not tail coat or shad belly). Any single-coloured short jacket, cutaway with short tails or tailored dressage vest with subtle pin-striping, checks or tweeds with a long or short sleeved shirt with a collar. Contrasting collars, points, modest piping or crystal decorations are allowed. Tailcoats are not permitted. CPC Crest on the jacket (traditionally left sleeve). Judges / Ground Jury may allow removal of jackets. Costumes may be worn in lieu of jackets in designated classes as per Prizelist.
- Jackets and one tie option in Rally are only mandatory for Dressage and Show Jumping phases.
- Safety Vests are required for Cross Country or Derby phases.
- Dressage requires the attire to be neutral colours white / light / dark coloured breeches, shirt (long or short sleeved may be of one or two complementary solid colours or pin striped) and dark (black, blue or grey) single coloured jacket (solid, subtle pin-striping, checks or tweeds).
- Gloves required while mounted or lungeing (with the exception of PPG). Failure to wear them will result in turnout penalties and not elimination.
- Correctly fitted half chaps with zippers are allowed and they must be dark or colour coordinated. It is recommended that Half chaps match boot colour. (At the higher levels, EC requires that half chaps be made of smooth leather the same colour as the boots or may not be permitted at all check EC Rules Section E).
- Half Chaps may not have the intermittent Velcro tabs running down the side of the half chaps in Dressage.
- No portion of the rider's leg should be exposed while mounted. Half chap, tall boot or tall socks may be required.
- Correctly fitting boots with a heel must be worn. May be dark or colour coordinated (plain with or without boot crowns, laces or with zippers).

In adverse weather conditions, the Organizer, in consultation with the Steward and the Judges, may alter the dress regulations to suit conditions.



GENERAL RULES SUPPLEMENTAL

2022

Loyalty Character Sportsmanship

Non-Competing Attire

Grooms and competitors (not during competition) should follow these rules around their attire:

- All members are expected to be appropriately attired during all Pony Club competitions or events. Shirts must be worn that have sleeves (to the point of the shoulder) and must cover the midriff. Shorts must be mid-thigh or longer (unless discipline specific). Swimsuits are to be worn at swim activities only. Attire is to be respectful.
- Paddock boots, tall boots, rubber boots no running or open toe shoes or sandals.
- T-shirts, dress shirts no tank tops.
- Shorts, breeches, jeans no short shorts.



GENERAL RULES SUPPLEMENTAL

2022

Loyalty Character Sportsmanship

MEDICAL ARMBAND INSERT

Personal Information: Medications: Specify all Health card# and prov. current medications:		Physician Information:	Name:	Address:		Record details of any	Tel. #: allergies to medicines:	Allergies: please specify	()drug ()food () environment				Medical Conditions: Supplementary	Yes No Information	Diabetes no	s: Epilepsy Normal sight	s	- Asthma pupils	— Contact	Lung Renses	Other: hearing	Are you on	This modical cand is the	Droperty of the rider. Due to	00	-	completed card is NOT to be Blood group	The second secon
Emergency Contact: Name: Relationshin:	Kelationsnip: Address:	8	Tel. #:	Cell #:	Alternate contact:		Cell #:	Horse Trailer Defails	Make:	Model:		License # Prov:	Record details of previous	injuries/surgical	operations/medical	conditions, including dates:						g# 1						
	Canadian Pony Club	Medical Card	Date:	Full Name of Rider:		Date of Birth:	Y E b	Permanent Address:		1	Postal Code:	Tel. #: Cell #:	Previous Medical History	Previous Injuries yes no	Head	Concussion	Face	Neck	Back	Chest	Abdomen	Limbs	Surgical	Operations		If you have any difficulty in completing this medical card, please contact your physician.		



GENERAL RULES SUPPLEMENTAL

2022

Loyalty Character Sportsmanship

National Spirit Award

Consider adding this to a National or Regional competition to recognize those individuals or teams that exhibit exemplary sportsmanship conduct and spirit. See CPC Web Site for spreadsheet to use for this.

Category	Rubric	Scoring						
Passport	Did team members bring CPC passports? How many?							
	• 0 = No member							
	• 1 = Some members							
	• 2 = Most (75%) of members							
Horse Owner	Did the Region's Team bring a gift for horse owners?							
Gift	• 0 = No							
	• 2 = Gift for just one or some of the owners							
	3 = Gift for all of the owners.							
Volunteers	Did the Region's chaperone(s) or parents accept a volunteer job when offered?							
	Are volunteers doing their jobs, are they respectful, going out of the way to make							
	sure the competition runs smoothly?							
	• -1 = Unhelpful or disrespectful							
	0 = No volunteer help offered / provided							
	3 = Some help offered / provided							
	• 5 = Exceptional help offered / provided							
Outfits / Spirit	Are the teams dressed in regional colours / themed gear? Do they have a mascot?							
	Other displays of team spirit (cheers, banners, etc.)?							
	0 = No theme / colours, etc.							
	• 1 = Regional Colours / themes							
	• 2 = Regional Colours / themes + other team spirit							
Sportsmanship	Are members willing to: Accept horses as drawn (other than safety, lameness							
	issues)? Help out other regions / members? Are they overall displaying excellent							
	sportsmanship? Are they making friends with members from other regions?							
	Bonus points (1 – 10) to be assessed on case-by case basis. If non, score = 0 .							
Sportsmanship	Are members disrespectful / rude to volunteers, organizers, officials, other							
Penalties	members? Are they cheating, not following rules? Refusing to interact politely or							
· criarcies	in a friend manner?							
	Penalties (-5 to 0) to be assessed on case-by-case basis.							
Participation	Did Region bring a groom(s)?							
1 di dicipation	• 0 = No							
	• 1 = 1 groom provided.							
	• 2 = More than 1 groom provided.							
Late Entries	Did the Region submit entries on time? Penalty to be assessed if late.							
Late Littles	• 1 = If early							
	• 0 = On time							
	 -1 = if either First Notice late or Registration late but one on time. 							
	- 1 - il citici i il striotice late of registration late but one on time.							
	 -2 = If both First Notice and Registration Form were late. 							